SCHEDULE "F"


THE PARKLAND 2

1,474 SQ.FT. ELEV. A& B









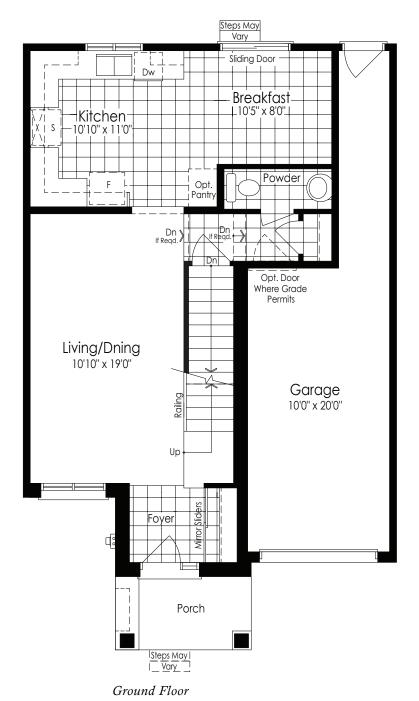


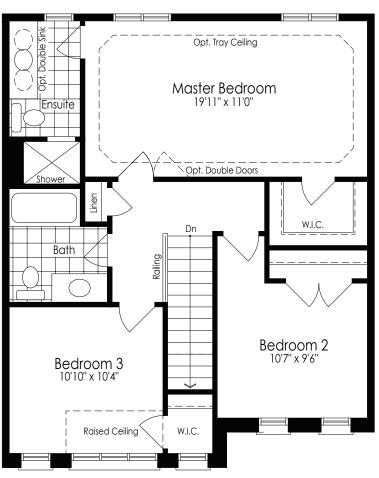
SCHEDULE "G"

THE PARKLAND 2

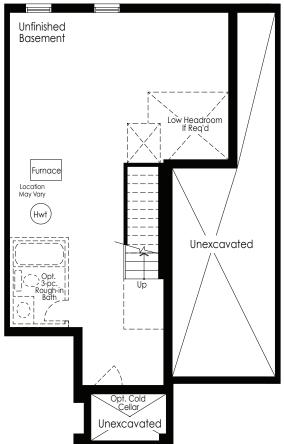
1,474 SQ.FT. ELEV. A& B








Second Floor



Basement





All house renderings and / or landscape on renderings are strictly artist's concept. The floor plans and elevations shown are pre-construction plans and may be revised or improved as necessitated by architectural controls and the construction process. The measurements adhere to the rules and regulations of the TARION Warranty Corporation's official method for the calculation of floor area. Actual usable floorspace may vary from the stated floor area. Materials, specifications, floor plans and prices are subject to change without notice. E. & O.E. November 2023 TH-2